

FENCING	& RETA	INING LEGEND
EXISTING	HEIGHT	DESCRIPTION
	1800mm	EXISTING TIMBER PAILING NATURAL
	MAX. 900mm	EXISTING LOW GARDEN WALL KEYSTONE
	1000mm	WIRE MESH FENCE
	1200mm	EXISTING TIMBER PALING NATURAL
PROPOSED	HEIGHT	DESCRIPTION
	1800mm	TIMBER PAILING NATURAL
	1200mm	BOUNDARYLINE 'DURAPANEL VECTA' RAILINGS OR SIMILAR POWDERCOATED BLACK F4 COMPLIANT WHERE REQUIRED
	VARIES MAX. 900mm	TIMBER RETAINING LOW LANDSCAPE WALL
	REFER ARCH	SCREEN REFER ARCH
	- 1000mm	BALUSTRADE POOL TYPE FENCING F4 COMPLIANT REFER ARCH
727272	REFER CIVIL	RETAINING WALL REFER CIVIL

BEACH HAVEN RD 120

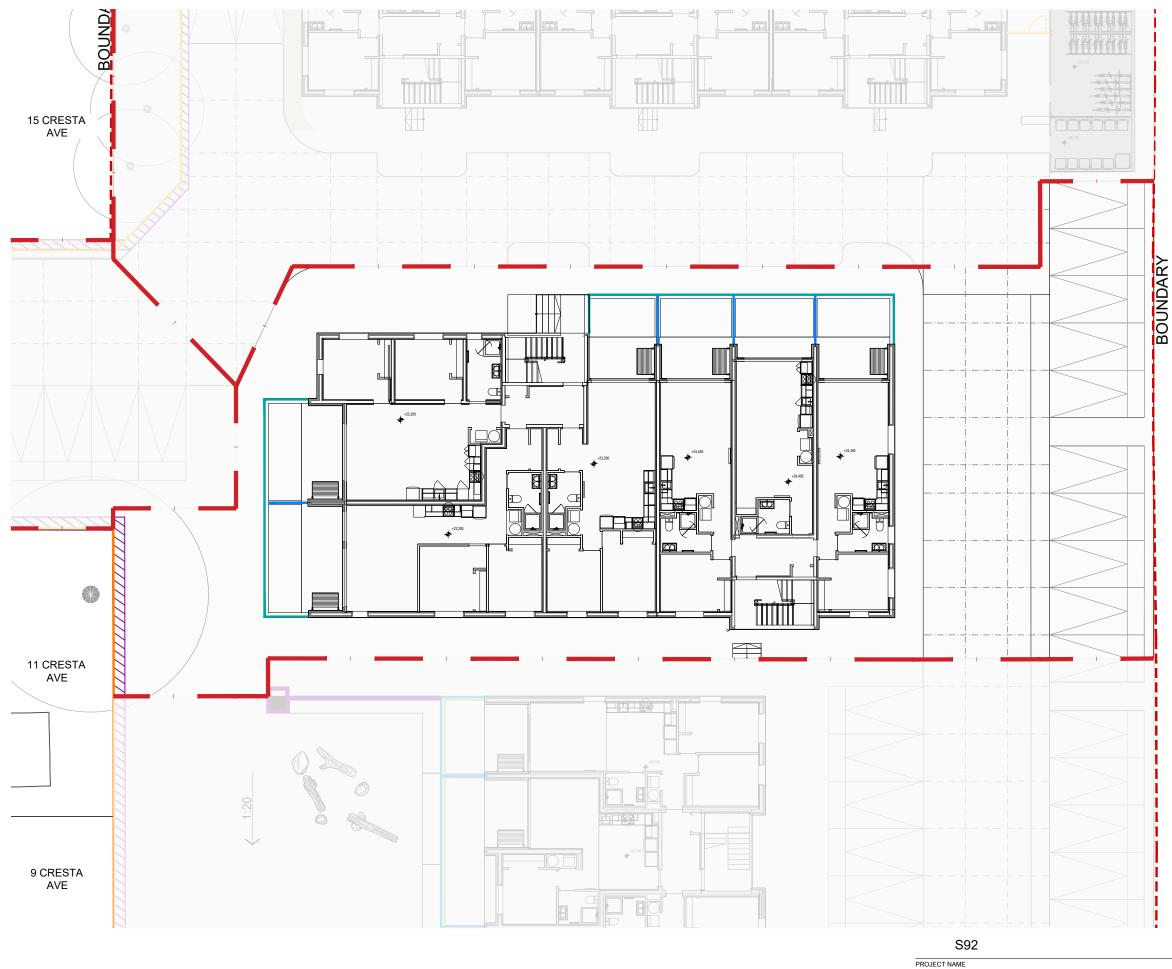


FOR CONSENT PROJECT

				L1996
	PLOT DATE 06	09.2022	DWG #	
EN	SCALE @ A3	1:200	1	_302
	CHECKED	JN		-002
	DRAWN	GH	REV	Ø 2022-09-06
				、



A:145 Dominion Road, Mt Eden, Auckland 1446. P:0508 LANDSCAPE W:www.greenscenenz.com



BASE PLAN PROVIDED BY BREWER DAVIDSON | 2022-09 DISCLAIMER: THIS CONCEPT IS SUBJECT TO FURTHER PLANNING, SURVEYING AND ENGINEERING FEASIBILITY INVESTIGATIONS. THIS DOCUMENT MAY BE DERIVED FROM INACCURATE SOURCE INFORMATION. VERIFY & CHECK ALL DIMENSIONS & CONDITIONS &/OR OMISSIONS PRIOR TO CONSTRUCTION ALL IMAGES USED ARE FOR ILLUSTRATIVE PURPOSES ONLY. IMAGES ARE INDICATIVE OF THE FORM, QUALITY, AND STYLE OF THE PLANT OR MATERIAL AND MAY NOT REPRESENT WHOLLY THE ACTUAL IMPROVEMENTS AND FURNISHINGS AT A DEVELOPMENT INDIVIDUAL FEATURES AND COLOURS MAY VARY, AS MAY LAYOUTS. PLANTS MAY ALSO BE SUBJECT TO AVAILABILITY

BEACH HAVEN RD 96 PROJECT ADDRESS

96 BEACH HAVEN RD, BEACH HAVE DWG NAME

FENCING - BUILDING B

FILE L:\PROJECTS\DA-SILVA - BEACH HAVEN RD 96\DRAWINGS\CAD\L1996 BEACH HAVEN RD 96\DRAWINGS\L1996 BEACH HAVEN RD 96\DR GreensceneNZ Ltd. All rights reserved. A:145 Dominion Road, Mt Eden, Auckland 1446. P:0508 LANDSCAPE W:www.greenscenenz.com

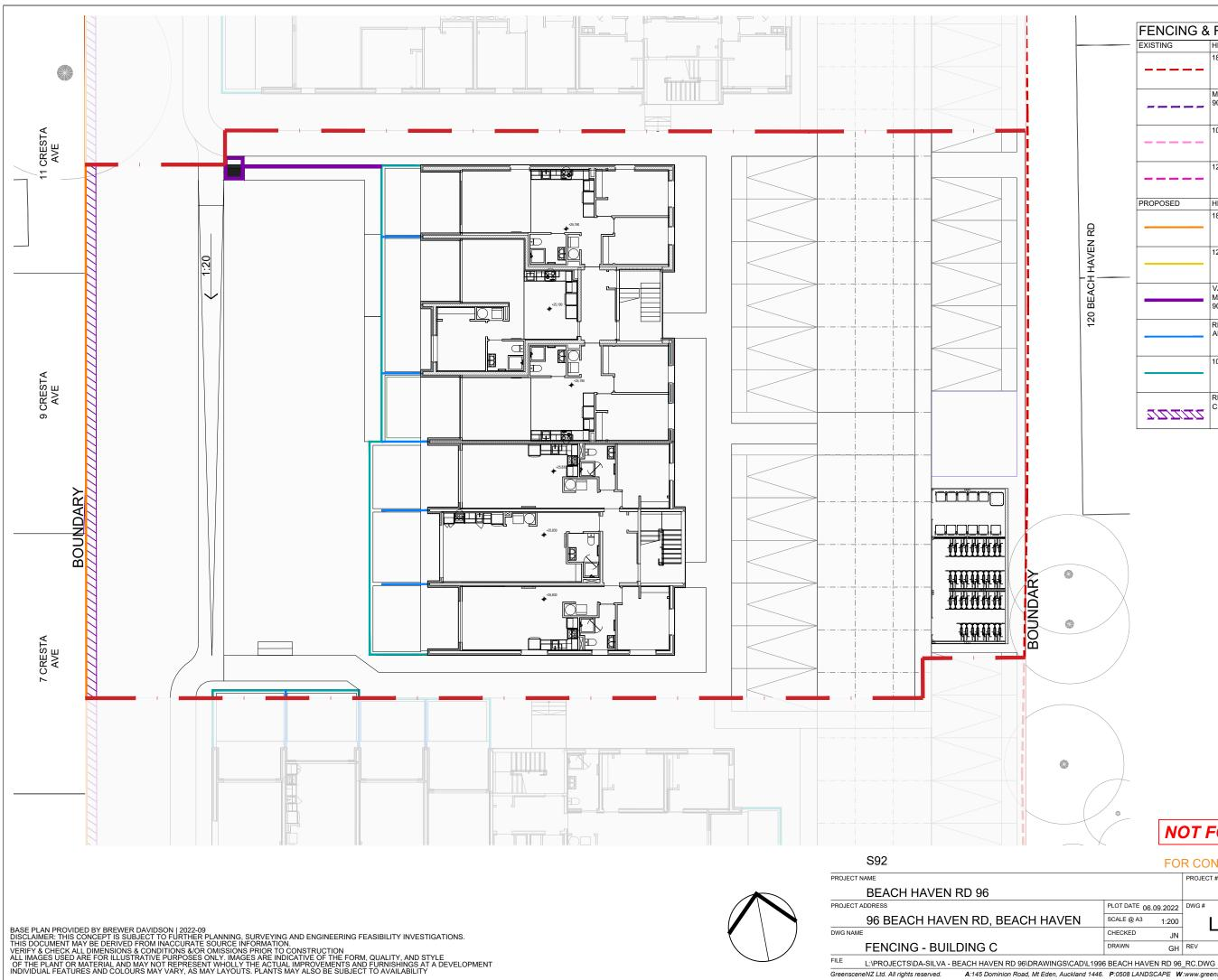
	EXISTING	HEIGHT	DESCRIPTION
		1800mm	EXISTING TIMBER PAILING NATURAL
		MAX. 900mm	EXISTING LOW GARDEN WALL KEYSTONE
		1000mm	WIRE MESH FENCE
		1200mm	EXISTING TIMBER PALING NATURAL
	PROPOSED	HEIGHT	DESCRIPTION
		1800mm	TIMBER PAILING NATURAL
		1200mm	BOUNDARYLINE 'DURAPANEL VECTA' RAILINGS OR SIMILAR POWDERCOATED BLACK F4 COMPLIANT WHERE REQUIRED
		VARIES MAX. 900mm	TIMBER RETAINING LOW LANDSCAPE WALL
		REFER ARCH	SCREEN REFER ARCH
		1000mm	BALUSTRADE POOL TYPE FENCING F4 COMPLIANT REFER ARCH
	277772	REFER CIVIL	RETAINING WALL REFER CIVIL



FOR CONSENT

			PROJECT #	ŧ	
				L1996	
	PLOT DATE 06	.09.2022	DWG #		
EN	SCALE @ A3	1:200		.303	
	CHECKED	JN		.000	
	DRAWN	GH	REV	Ø 2022-09-06	
CAD/L1996 BEACH HAVEN RD 96 RC.DWG					





	- EXISTING	HEIGHT	DESCRIPTION
		1800mm	EXISTING TIMBER PAILING NATURAL
		MAX. 900mm	EXISTING LOW GARDEN WALL KEYSTONE
		1000mm	WIRE MESH FENCE
		1200mm	EXISTING TIMBER PALING NATURAL
	PROPOSED	HEIGHT	DESCRIPTION
l RD		1800mm	TIMBER PAILING NATURAL
120 BEACH HAVEN RD	_	1200mm	BOUNDARYLINE 'DURAPANEL VECTA' RAILINGS OR SIMILAR POWDERCOATED BLACK F4 COMPLIANT WHERE REQUIRED
0 BEACI		VARIES MAX. 900mm	TIMBER RETAINING LOW LANDSCAPE WALL
12		REFER ARCH	SCREEN REFER ARCH
		1000mm	BALUSTRADE POOL TYPE FENCING F4 COMPLIANT REFER ARCH
	2121212	REFER CIVIL	RETAINING WALL REFER CIVIL

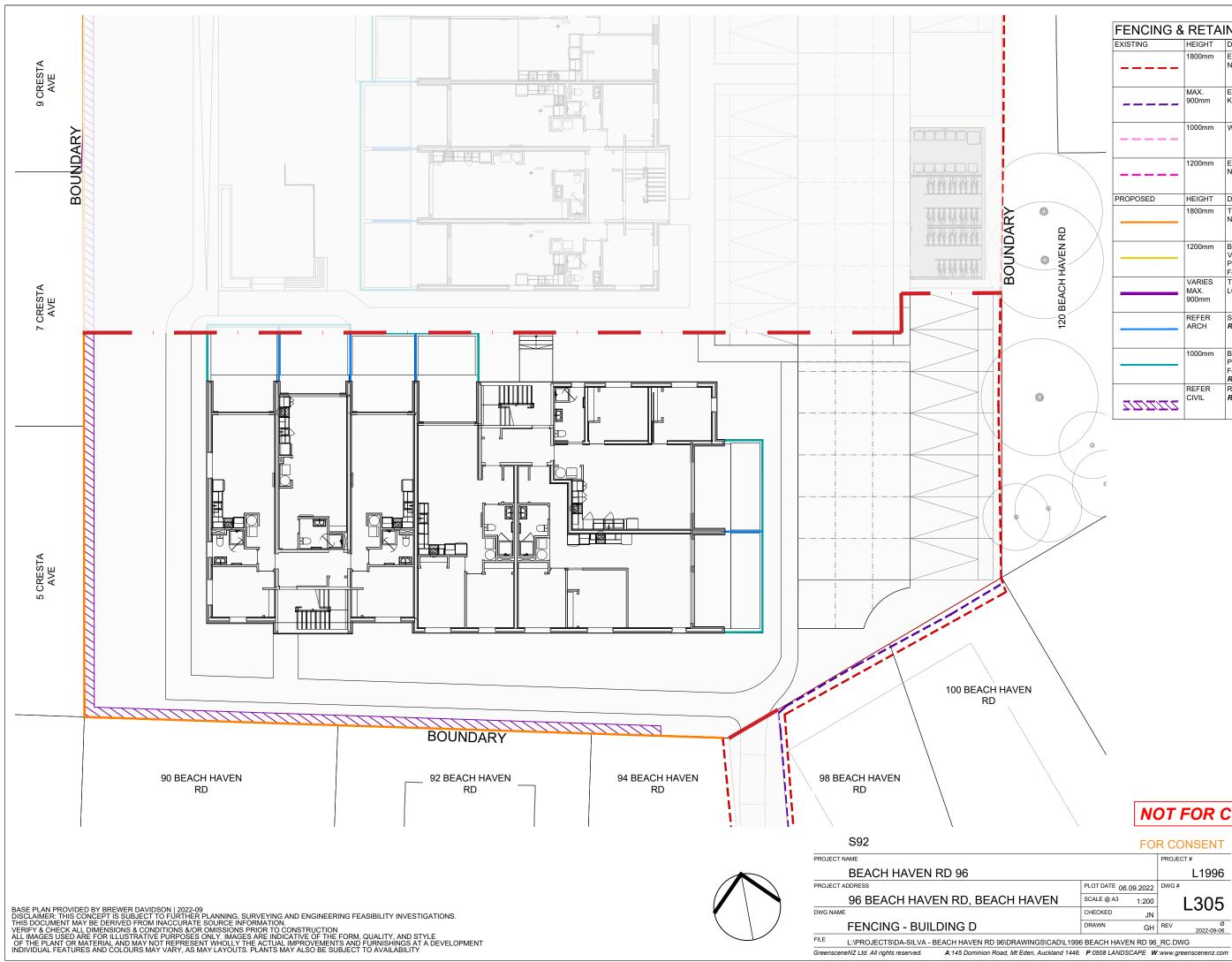


FOR CONSENT PROJECT # L1996 PLOT DATE 06.09.2022 DWG

	00	.00.2022			
ΞN	SCALE @ A3	1:200		1304	
	CHECKED	JN		LUUT	
	DRAWN	GH	REV	Ø 2022-09-06	

A:145 Dominion Road, Mt Eden, Auckland 1446. P:0508 LANDSCAPE W:www.greenscenenz.com





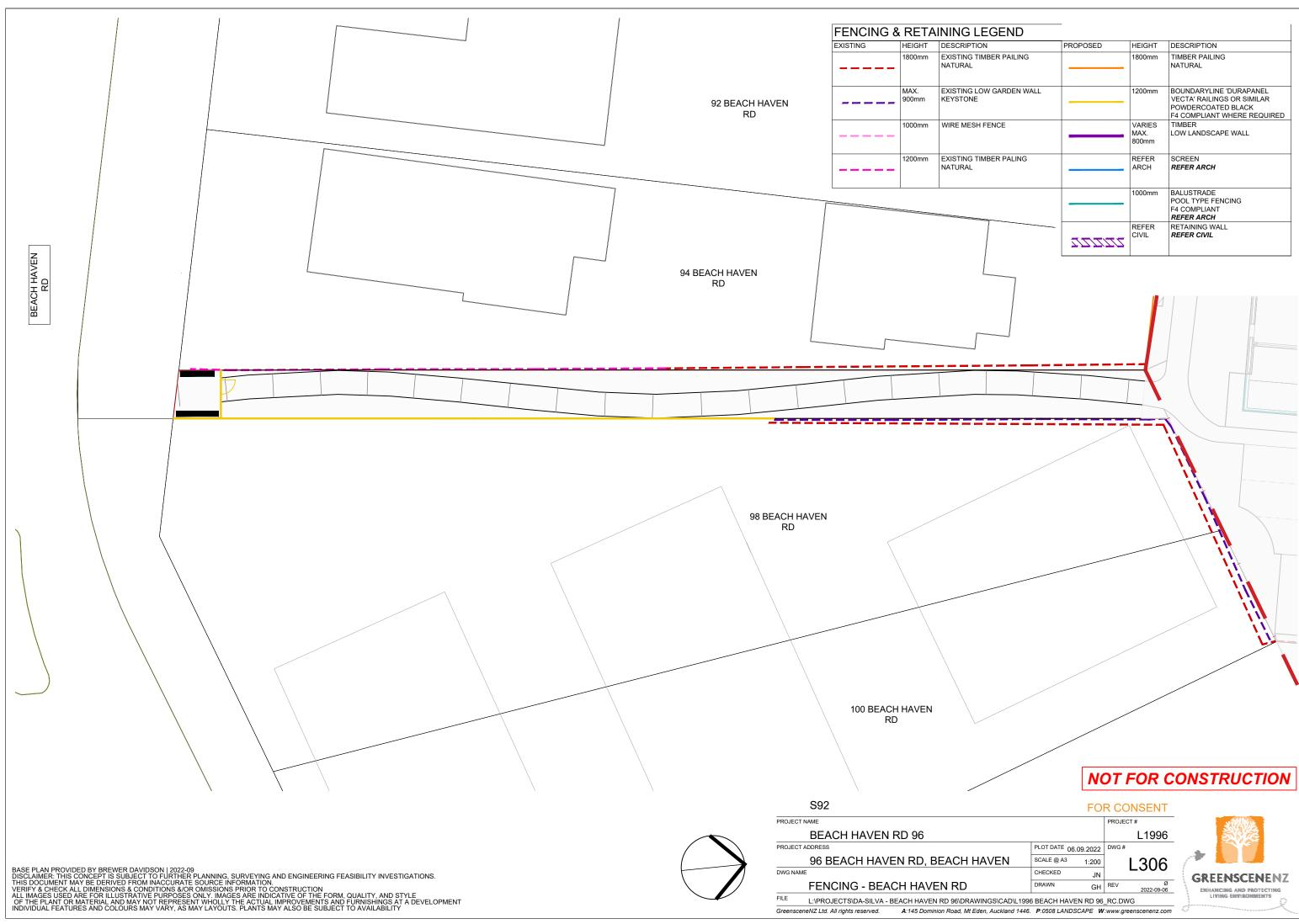
	EXISTING	HEIGHT	DESCRIPTION
		1800mm	EXISTING TIMBER PAILING NATURAL
		MAX. 900mm	EXISTING LOW GARDEN WALL KEYSTONE
		1000mm	WIRE MESH FENCE
		1200mm	EXISTING TIMBER PALING NATURAL
	PROPOSED	HEIGHT	DESCRIPTION
120 BEACH HAVEN RD		1800mm	TIMBER PAILING NATURAL
		1200mm	BOUNDARYLINE 'DURAPANEL VECTA' RAILINGS OR SIMILAR POWDERCOATED BLACK F4 COMPLIANT WHERE REQUIRED
BEACH		VARIES MAX. 900mm	TIMBER RETAINING LOW LANDSCAPE WALL
120		REFER ARCH	SCREEN REFER ARCH
		1000mm	BALUSTRADE POOL TYPE FENCING F4 COMPLIANT REFER ARCH
	22/2/22	REFER CIVIL	RETAINING WALL REFER CIVIL



GREENSCENENZ

ENHANCING AND PROTECTING LIVING ENVIRONMENTS

			PROJECT	#		
				L1996		
	PLOT DATE 06	.09.2022	DWG #			
EN	SCALE @ A3	1:200	1	_305		
	CHECKED	JN		_000		
	DRAWN	GH	REV	Ø 2022-09-06		



SEND	-		
	PROPOSED	HEIGHT	DESCRIPTION
R PAILING		1800mm	TIMBER PAILING NATURAL
GARDEN WALL		1200mm	BOUNDARYLINE 'DURAPANEL VECTA' RAILINGS OR SIMILAR POWDERCOATED BLACK F4 COMPLIANT WHERE REQUIRED
ICE		VARIES MAX. 800mm	TIMBER LOW LANDSCAPE WALL
R PALING		REFER ARCH	SCREEN REFER ARCH
		1000mm	BALUSTRADE POOL TYPE FENCING F4 COMPLIANT REFER ARCH
	227272	REFER CIVIL	RETAINING WALL <i>REFER CIVIL</i>

PLANT	SCHED	ULE						
TREES	CODE	BOTANICAL NAME	COMMON NAME		SIZE	@ PLANTING	<u>@ MATURITY</u>	QTY
	ACE RE CAR FS KNI EX MET UN POD TC QUE PA SOP CH	 Carpinus betulus 'Fastigiata' Knightia excelsa MO Metrosideros excelsa 'Maori Princes Podocarpus totara Quercus palustris 	Red Maple Pyramidal European H Rewarewa Maori Princess Põhutu Tõtara Pin Oak Coastal Kowhai		45L 45L 45L 45L 45L 45L 45L	2.5m 2m 1.8m 1.8m 1.8m 2.5m 2m	8m 10m 15m 8m 10m 10m 6m	71
×	DIC FIB RHO S/		Whekiponga Nikau Palm		25L 8L	1m 0.5m	5m 4m	79
PLANT SC	CHEDUL	E						
SHRUBS	CODE	BOTANICAL NAME	COMMON NAME	SIZE	SPACI		TY	
sontiger an	HYD PTL MET CAR PAR TRI SCH JAP TRA JAS	CLIMBERS Hydrangea petiolaris Metrosideros carminea Parthenocissus tricuspidata Schizophragma hydrangeoides Trachelospermum jasminoides	Climbing Hydrangea akakura Boston Ivy Japanese Hydrangea Chinese Star Jasmine	2L 2L 2L 2L 2L	1.5m	1	17	
\bigcirc	COR GCG ILE JA2 LON BOX	HEDGE - UNITS Corokia x virgata Ilex crenata Lonicera nitida	korokio Japanese Holly Box Leaf Honeysuckle	6L 6L 6L	0.6m	2	42	
\odot	EUG VEN ILE LGO PHO RED PIT WRB	HEDGE - SCREEN Eugenia ventenatii Ilex x 'Largo' Photinia x fraseri 'Red Robin' Pittosporum tenuifolium 'Wrinkled Blue'	Lilly Pilly Largo Holly Red Robin Photinia Wrinkled Blue kõhūhū	6L 6L 6L 6L	1m	2	37	



Acer rubrum



Carpinus betulus fastigiata





Quercus palustris





Dicksonia fibrosa

Rhopalostylis sapida





Metrosideros carminea







llex Largo

S92 **BEACH HAVEN RD 96**

96 BEACH HAVEN RD, BEACH HAVEN

INDICATIVE TREE & SCREEN PALETTE

FILE L:\PROJECTS\DA-SILVA - BEACH HAVEN RD 96\DRAWINGS\CAD\L1996 BEACH HAVEN RD 96_RC.DWG GreensceneNZ Ltd. All rights reserved. A:145 Dominion Road, Mt Eden, Auckland 1446. P:0508 LANDSCAPE W:www.greenscenenz.com



Corokia x virgata

- - - - -

_ _ _

BASE PLAN PROVIDED BY BREWER DAVIDSON | 2022-09 DISCLAIMER: THIS CONCEPT IS SUBJECT TO FURTHER PLANNING, SURVEYING AND ENGINEERING FEASIBILITY INVESTIGATIONS. THIS DOCUMENT MAY BE DERIVED FROM INACCURATE SOURCE INFORMATION. VERIFY & CHECK ALL DIMENSIONS & CONDITIONS &/OR OMISSIONS PRIOR TO CONSTRUCTION ALL IMAGES USED ARE FOR ILLUSTRATIVE PURPOSES ONLY. IMAGES ARE INDICATIVE OF THE FORM, QUALITY, AND STYLE OF THE FLANT OR MATERIAL AND MAY NOT REPRESENT WHOLLY THE ACTUAL IMPROVEMENTS AND FURNISHINGS AT A DEVELOPMENT INDIVIDUAL FEATURES AND COLOURS MAY VARY, AS MAY LAYOUTS. PLANTS MAY ALSO BE SUBJECT TO AVAILABILITY



llex crenata



Lonicera nitida



Eugenia

PROJECT NAME

PROJECT ADDRESS

DWG NAME





Knightia excelsa



Metrosideros 'Maori Princess'



Sophora microphylla



Hydrangea petiolaris





Trachelospermum jasminoides



Schizophragma hydrangeoides





Photinia Red Robin



NOT FOR CONSTRUCTION



PLANT SC	CHEDUL	E				
SHRUB AREAS	CODE	BOTANICAL NAME	COMMON NAME	SIZE	SPACING	QTY
		AMENITY - HEDGE -				306.8 m²
	ART CIR ASP BUL BLE KIO CLI MIN COP TA5 DIA DIA DIE GRA HEB ORI HEM S39 HYD MAC LIG TRA LIG TRA LIG TRA LIG TRA LIG TRA LIG MUS LOM LON LOR GRE MUE SH2 PHO EM2 PHO EM2 PHO BL6 PRA ANG PSE CO2 SOP DR4 TRA JA2	AMENITY - SHRUB Arthropodium cirratum Asplenium bulbiferum Blechnum novae-zelandiae Clivia miniata Coprosma propinqua 'Taiko' Dianella caerulea Dietes grandiflora Hebe x 'Oratia beauty' Hemerocallis x 'Stella Bella' Hydrangea macrophylla Ligularia reniformis Liriope muscari Lomandra longifolia Loropetalum chinense Muehlenbeckia astonii Phormium cookianum 'Emerald Gem' Phormium x 'Black Rage' Pratia angulata Pseudowintera colorata Sophora molloyi 'Dragon's Gold' Trachelospermum jasminoides	rengarenga mouku kiokio Bush Lily Taiko mingimingi Flax Lily Fortnight Lily Oratia Beauty koromiko Stella Bella Daylily Largeleaf Hydrangea Tractor Seat Lilyturf Mat Rush Chinese Fringe Flower Shrubby tororaro Emerald Gem harakeke Black Rage harakeke Black Rage harakeke horopito Dragon's Gold kōwhai Chinese Star Jasmine	2L 2L 2L 2L 2L 2L 2L 2L 2L 2L 2L 2L 2L 2	600mm 600mm 600mm 600mm 600mm 600mm 600mm 600mm 600mm 600mm 600mm 600mm 600mm 600mm 600mm 600mm 600mm 600mm	1,082 m²
	APO SIM CAR SEC COR AUS ISO NOD	WET GROUND Apodasmia similis Carex secta Cordyline australis Isolepis nodosa	oioi pūrei tī kōuka Knobby Clubrush	2L 2L 2L 2L	600mm 600mm 1000mm 600mm	47.3 m²
SOD/SEED		BOTANICAL NAME	COMMON NAME	SIZE	SPACING	QTY
	TUR SYN	Synthetic Turf		roll		151.9 m²
* * * * * * * * * * *	TUR SOD	Turf Sod	Drought Tolerant Fescue	sod		498.4 m²





Asplenium bulbiferum

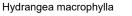


Arthropodium cirratum



Dianella caerulea









Lomandra longifolia

Loropetalum chinense



Carex secta

S92 PROJECT NAME **BEACH HAVEN RD 96**

PROJECT ADDRESS

96 BEACH HAVEN RD, BEACH HAVEN DWG NAME

INDICATIVE SHRUB PALETTE

FILE L:\PROJECTS\DA-SILVA - BEACH HAVEN RD 96\DRAWINGS\CA GreensceneNZ Ltd. All rights reserved. A:145 Dominion Road, Mt Eden, Auckland 1446. P:0508 LANDSCAPE W:www.greenscenenz.com



Phormium Black Rage



Pratia angulata



Pseudowintera colorata



Sophora molloyi 'Dragons Gold'

Trachelospermum jasminoides

Apodasmia similis

BASE PLAN PROVIDED BY BREWER DAVIDSON | 2022-09 DISCLAIMER: THIS CONCEPT IS SUBJECT TO FURTHER PLANNING, SURVEYING AND ENGINEERING FEASIBILITY INVESTIGATIONS. THIS DOCUMENT MAY BE DERIVED FROM INACCURATE SOURCE INFORMATION. VERIFY & CHECK ALL DIMENSIONS & CONDITIONS &/OR OMISSIONS PRIOR TO CONSTRUCTION ALL IMAGES USED ARE FOR ILLUSTRATIVE PURPOSES ONLY. IMAGES ARE INDICATIVE OF THE FORM, QUALITY, AND STYLE OF THE PLANT OR MATERIAL AND MAY NOT REPRESENT WHOLLY THE ACTUAL IMPROVEMENTS AND FURNISHINGS AT A DEVELOPMENT INDIVIDUAL FEATURES AND COLOURS MAY VARY, AS MAY LAYOUTS. PLANTS MAY ALSO BE SUBJECT TO AVAILABILITY





Blechnum novae-zealandiae



Dietes grandiflora



Ligularia reniformis



Muehlenbeckia astonii



Clivia miniata



Hebe Oratia Beauty



Liriope muscari



Phormium Emerald Gem





Cordyline australis



GREENSCENENZ

ENHANCING AND PROTECTING LIVING ENVIRONMENTS

NOT FOR CONSTRUCTION FOR REFERENCE PROJECT # L1996

	PLOT DATE 06.09.2022		DWG #	
N	SCALE @ A3	#######		L601
	CHECKED	JN		
	DRAWN	GH	REV	Ø 2022-09-06
CAD\L1996	6 BEACH HAV	'EN RD 96	RC.DV	/G